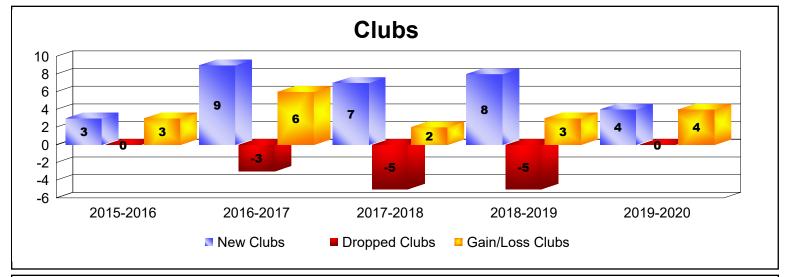
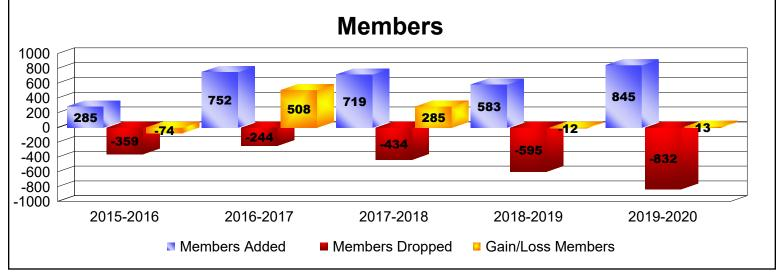
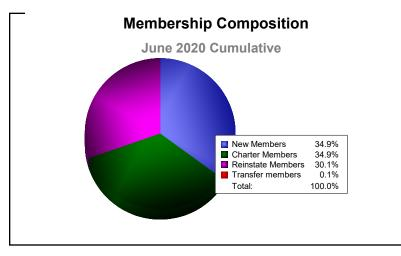
District 301 E

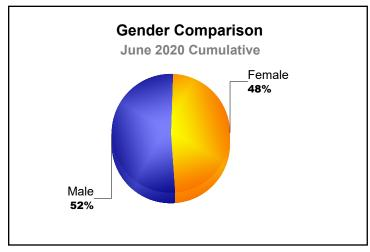
As of June 2020 Cumulative

Year	New Clubs	Dropped Clubs	Gain/ Loss Clubs	New Members	Charter Members	Reinstate Members	Transfer Members	Total Member Added	Total Members Dropped	Gain/ Loss Members
2015-2016	3	0	3	185	89	8	3	285	-359	-74
2016-2017	9	-3	6	525	196	29	2	752	-244	508
2017-2018	7	-5	2	506	193	20	0	719	-434	285
2018-2019	8	-5	3	305	202	68	8	583	-595	-12
2019-2020	4	0	4	295	295	254	1	845	-832	13
Average	6	-3	4	363	195	76	3	637	-493	144









MBR0065 Page 1 of 1 7/7/2020 3:47:02AM